Our mission at Rani is to end painful injections for the millions of patients suffering from chronic diseases.

Rani Therapeutics Corporate Presentation

RT-111 Phase 1 Data

NASDAQ: RANI

Disclaimer

This presentation and the accompanying oral statements contain forward-looking statements within the meaning of the Private Securities Litigation Reform Act of 1995 as contained in Section 27A of the Securities Act of 1933 and Section 21E of the Securities Exchange Act. Forward-looking statements are based on information available at the time those statements are made or on management's good faith beliefs and assumptions as of that time with respect to future events, and are subject to risks and uncertainties that could cause actual performance or results to differ materially from those expressed in, or suggested by, the forward-looking statements. In light of these risks and uncertainties, the forward-looking statements. These risks and uncertainties include Rani Therapeutics Holdings, Inc.'s ("Rani," "we," "us," or "our") future financial performance, including our expectations regarding our revenues, cost of revenues, operating expenses, and our ability to achieve and maintain future profitability, those risks inducertainties in commercialization and gaining market acceptance, the commercial potential of oral biologics, our ability to complete development of the RaniPill HC or any future design of the RaniPill to accommodate higher target payloads, the risk associated with protecting and defending our patents or ther proprietary rights, the risk that our proprietary rights may be insufficient to protect our product candidates, the risk that we will be unable to obtain necessary capital when needed on acceptable terms or at all, our estructuring announced in November 2023 to deliver the expected results, our reliance on single-source third-party supplies to manufacture clinical and and non-clinical and non-clinical and potential benefits of such partnerships, competition from other products or procedures, our ability to continue to scale and optimize our manufacturing processes by expanding our use of automation, our expectations regarding the period during which we qualify as an emerging growth company under

Forward-looking statements are inherently subject to risks and uncertainties, some of which cannot be predicted or quantified. In some cases, you can identify forward-looking statements by terminology such as "anticipate," "contemplate," "continue," "could," "estimate," "expect," "intend," "may," "plan," "potential," "predict," "project," "should," "target," "will" or "would," or the negative of these terms or other comparable terminology. You should not put undue reliance on any forward-looking statements. Forward-looking statements should not be read as a guarantee of future performance or results, and will not necessarily be accurate indications of the times at, or by, which such performance or results will be achieved, if at all. Except as required by law, Rani does not undertake any obligation to publicly update or revise any forward-looking statement, whether as a result of new information, future developments or otherwise.

This presentation and the accompanying oral statements contain statistical data, estimates and forecasts that are based on independent industry publications or other publicly available information, as well as other information based on our internal sources. This information involves many assumptions and limitations, and you are cautioned not to give undue weight to such information. We have not independently verified the accuracy or completeness of the information contained in the industry publications and other publicly available information. Accordingly, we make no representations as to the accuracy or completeness of that information after the date of this presentation.

This presentation shall not constitute an offer to sell or the solicitation of an offer to buy, nor shall there be any sale of these securities in any state or other jurisdiction in which such offer, solicitation or sale would be unlawful prior to registration or qualification under the securities laws of any such state or other jurisdiction.

A registration statement on Form S-3 has been filed and declared effective by the Securities and Exchange Commission (SEC). The offering of securities will only be made by means of a prospectus supplement and base prospectus forming part of the effective registration statement relating to the securities. Copies of the preliminary prospectus supplement and accompanying base prospectus may be obtained, when available, from: Cantor Fitzgerald & Co., Attn: Capital Markets, at 499 Park Avenue, New York, 10022 or by email at prospectus@cantor.com; or Canaccord Genuity LLC, Attn: Syndication Department, 99 High Street, Suite 1200, Boston, Massachusetts 02110 or by email at prospectus@cgf.com.

Trade names, trademarks and service marks of other companies appearing in this presentation are the property of their respective owners. Solely for convenience, the trademarks and trade names referred to in this presentation appear without the $^{\circ}$ and m symbols, but those references are not intended to indicate, in any way, that we will not assert, to the fullest extent under applicable law, our rights, or the right of the applicable licensor to these trademarks and tradenames.





Talat Imran Chief Executive Officer



Eric Groen General Counsel



Svai Sanford **Chief Financial** Officer

Arvinder Dhalla, Ph.D.

Vice President, Clinical

Development



Mir Hashim, Ph.D. **Chief Scientific** Officer

Quality



Kate McKinley Chief Business Officer



Jacques Van Dam, M.D. **Betsy Gutierrez** Vice President, Vice President, Medical Affairs

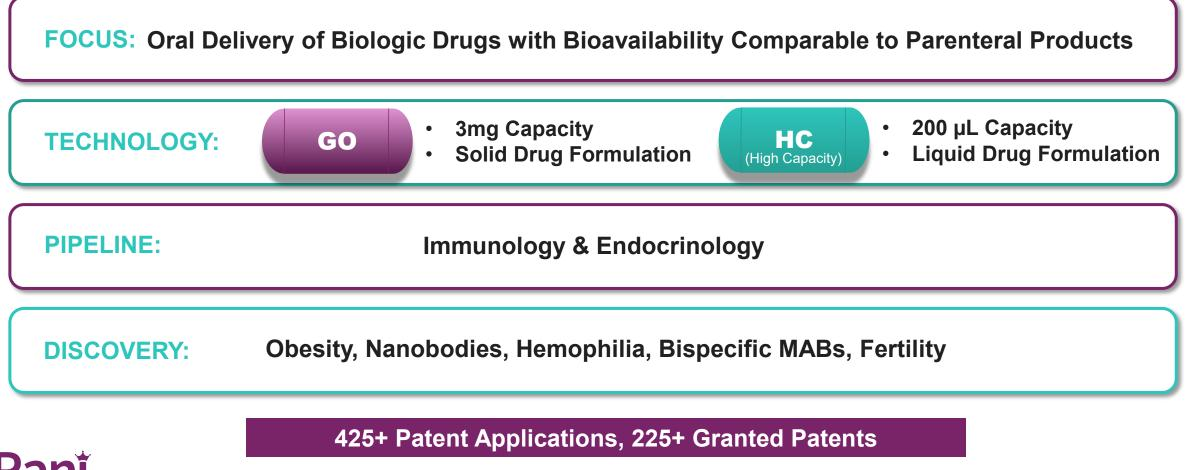


Rani Therapeutics is a public, clinical-stage biotech company developing a platform technology for the oral delivery of biologic drugs.





Our mission at Rani is to end painful injections for the millions of patients suffering from chronic diseases



Development Pipeline

	INDICATION(S)	FORMULATION	PRE-CLINICAL	PHASE 1	PHASE 2	PHASE 3	KEY MILESTONE*		
CORE PROGRAMS									
RT-111	Psoriasis	Ustekinumab**					Phase 1 Study Completed		
RT-102	Osteoporosis	РТН-ОР					Initiate Phase 2 in 2024		
RT-105	Psoriatic Arthritis	Adalimumab**					Initiate Phase 1		
RT-110	Hypo- parathyroidism	РТН-Нуро					Initiate Phase 1		

RT-XXX refers to the RaniPill[™] capsule containing a biologic in a proprietary Rani formulation

* Clinical timelines are subject to potential regulatory agency review delays

** Partnered with Celltrion, Inc. Celltrion grants Rani a license and drug supply for the drug and has a right of first negotiation following a Phase 1 study



Development Pipeline

	INDICATION(S)	FORMULATION	PRE-CLINICAL	PHASE 1	PHASE 2	PHASE 3	KEY MILESTONE*			
CORE PROGRAMS										
RT-111	Psoriasis	Ustekinumab**					Phase 1 Study Completed			
RT-102	Osteoporosis	РТН-ОР					Initiate Phase 2 in 2024			
RT-105	Psoriatic Arthritis	Adalimumab**					Initiate Phase 1			
RT-110	Hypo- parathyroidism	РТН-Нуро					Initiate Phase 1			

RT-XXX refers to the RaniPill[™] capsule containing a biologic in a proprietary Rani formulation

* Clinical timelines are subject to potential regulatory agency review delays

** Partnered with Celltrion, Inc. Celltrion grants Rani a license and drug supply for the drug and has a right of first negotiation following a Phase 1 study



RT-111 Phase 1 Study Data

A Phase 1 Study to Evaluate the Safety, Tolerability and Pharmacokinetics (PK) of RT-111 – RaniPill Capsule Containing Ustekinumab (CT-P43) – Administered Orally to Healthy Volunteers						
Objective	To assess safety, tolerability and PK of Ustekinumab delivered via Oral RaniPill					
Study Population	Healthy men and women volunteers recruited from the general population					
Study Site	Single site in Australia					
End Points	PK parameters, safety and tolerability					



Study Design: Single Ascending Doses

Study Groups

- Control Group: 0.50 mg Stelara SC (N=15)
- RT-111 Group: 0.50 mg CT-P43 in RaniPill (N=20)
- RT-111 Group: 0.75 mg CT-P43 in RaniPill (N=20)

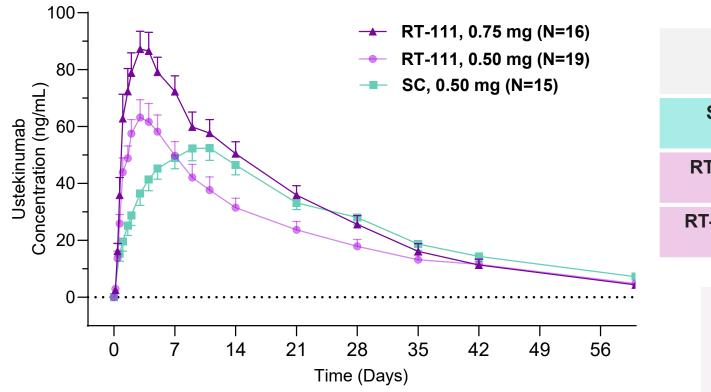
Protocol

- Participants were given a single dose of the study drug (SC or Oral) after an overnight fast
- Blood samples were collected at various time points over 60 days and analyzed for ustekinumab concentrations
- Blood samples were analyzed for anti-drug antibodies at 3 timepoints
- Excretion of device remnants confirmed with imaging



Pharmacokinetics

PK Profiles of Oral Ustekinumab Biosimilar (RT-111) vs SC Stelara Injection



Pharmacokinetic Parameters

Group	C _{max} (ng/mL)		T _{max} (days)	AUC _{0-t} (day.ng/mL)
SC 0.5mg (N=15)	56 ± 4		10 ± 0.8	1,566 ± 130
RT-111 0.5mg (N=19)	67 ± 7		3.1 ± 0.2	1,315 ± 150
RT-111 0.75mg (N=16)	92 ±	8	3.3 ± 0.2	1,814 ± 165
84	%	Bio	timated bavailability elative to S	

Safety & Tolerability

Incidence of Adverse Events

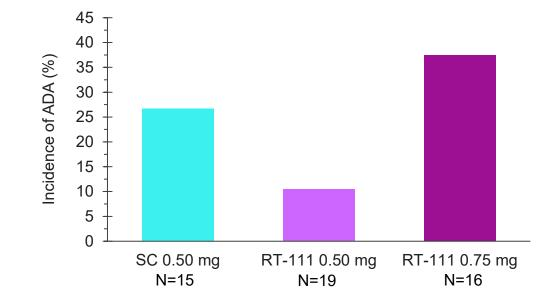
	Adverse Events	SC, 0.50 mg (N=15)	RT-111, 0.50 mg (N=20)	RT-111, 0.75 mg (N=20)
	All	1	2	0
Drug Polatod	Abdominal Bloating	0	1 (5%)	0
Drug-Related	Injection Site Rash/Reaction	1 (6.7%)	0	0
RaniPill-Related	Burning Sensation in stomach*	N/A	1 (5%)	0



*Burning sensation in stomach perceived 1 hour after capsule administration and lasted for 30 minutes. However, drug levels were not seen for 10 hours after capsule administration indicating that the capsule had not deployed at time of the reported pain which suggests that this AE is not related to the drug or RaniPill deployment. However, presence of the undeployed capsule in the stomach could have causality to the reported pain.

Incidence of Anti-Drug Antibodies (ADAs)

		Stelara SC 0.50 mg N=15	RT-111 0.50 mg N=20	RT-111 0.75 mg N=20			
Drug Signal Detected		N=15	N=19	N=16			
		Number of ADA Positive Cases					
Total ADA	Ν	4	2	6			
Positive*	%	27%	11%	38%			



Incidence of ADAs



Summary

RT-111 was well-tolerated No SAEs Oral delivery of Ustekinumab biosimilar via RaniPill with High Bioavailability No meaningful difference in ADA development via Rani route of delivery compared to SC injection



RT-111 Oral Ustekinumab Target Product Profile

Psoriasis Competitive Landscape – Select Injectables⁽¹⁾

	Humira	Cosentyx	Taltz	Tremfya	Skyrizi	Stelara	Potential RaniPill Opportunity
Administration	SC	SC	SC	SC	SC	SC	Oral
Maintenance Frequency	Q2W	Q4W	Q4W	Q8W	Quarterly	Quarterly	3-Day Monthly Short Course
Target	TNF-α	IL-17A	IL-17A	IL-23	IL-23	IL-12/IL-23	IL-12/IL-23
Revenue*	\$21.2B	\$4.8B	\$2.5B	\$2.7B	\$5.2B	\$9.7B	
Total Number Annual SC Injections	26	13-26	13	6-7	4	4	0
48-60 Week % Patients PASI 75**	63%	74%	74-83%	88%	92%	89%	Efficacy Similar to Injectable
12 - 16 Week % Patients PASI 75**	71-78%	75-87%	87-90%	83-91%	87-89%	66-76%	Targeting 81+%

SC = subcutaneous

* Product revenue from all indications in 2022.

** Data do not represent head-to-head studies.

Significant Potential Opportunity to Capture Portion of Psoriasis Market Based on Improvement in Convenience and Potential Improved Efficacy

Psoriasis Competitive Landscape – Select Orals⁽²⁾

	Otezla	Sotyktu	JNJ-2113*** (PTG-200)	Potential RaniPill Opportunity
Frequency	BID	Daily	Daily / BID	3-Day Monthly Short Course
Target	PDE4	TYK2	TYK2 IL-23	
Revenue*	\$2.2B	\$.1B (Q1-Q3 2023)	NA	
Total Number of Pills	730	365	365 / 730	36
52 Week % Patients PASI 75**	61%	72.6%	NA	Efficacy Similar to Injectable
12 - 16 Week % Patients PASI 75**	33%	61% 65% / 79%		Targeting 81+%

- * Product revenue from all indications
- in 2022. unless otherwise indicated.

** Data do not represent head-to-head studies.

*** Not yet approved.

Significant Potential Opportunity to Capture Portion of Psoriasis Market Based on Improvement in Convenience and Potential Improved Efficacy

Historical Data Shows Potential Opportunity to Improve Efficacy and Safety with Higher Loading Doses

Ustekinumab Efficacy at 12 Weeks*

Dose Groups	One 45mg dose	One 90mg dose	Four weekly 45mg dose	Four weekly 90mg dose
75 PASI Score	52%	59%	67%	81%
90 PASI Score	23%	30%	44%	52%
Patients with at least 1 AE	90%	81%	78%	68%



* Data from third party study - N Engl J Med 2007; 356:580-592 DOI: 10.1056/NEJMoa062382, February 8, 2008. Safety data at 20 weeks.

Historical Data Shows Potential Opportunity to Improve Efficacy and Safety with Higher Loading Doses

Ustekinumab Efficacy_at 12 Weeks*

Dose Groups	One 45mg dose	One 90mg dose	Four weekly 45mg dose	Four weekly 90mg dose
75 PASI Score	52%	59%	67%	81%
90 PASI Score	23%	30%	44%	52%
Patients with at least 1 AE	90%	81%	78%	68%



* Data from third party study - N Engl J Med 2007; 356:580-592 DOI: 10.1056/NEJMoa062382, February 8, 2008. Safety data at 20 weeks.

Historical Data Shows Potential Opportunity to Improve Efficacy and Safety with Higher Loading Doses

Ustekinumab Efficacy at 12 Weeks*

Dose Groups	One 45mg dose	One 90mg dose	Four weekly 45mg dose	Four weekly 90mg dose
75 PASI Score	52%	59%	67%	81%
90 PASI Score	23%	30%	44%	52%
Patients with at least 1 AE	90%	81%	78%	68%



* Data from third party study - N Engl J Med 2007; 356:580-592 DOI: 10.1056/NEJMoa062382, February 8, 2008. Safety data at 20 weeks.

The RaniPill Could Enable Higher Loading Phase Doses with the Convenience of Oral Administration

Simulated RaniPill+Ustekinumab Loading Dose Serum Concentrations at 12 Weeks



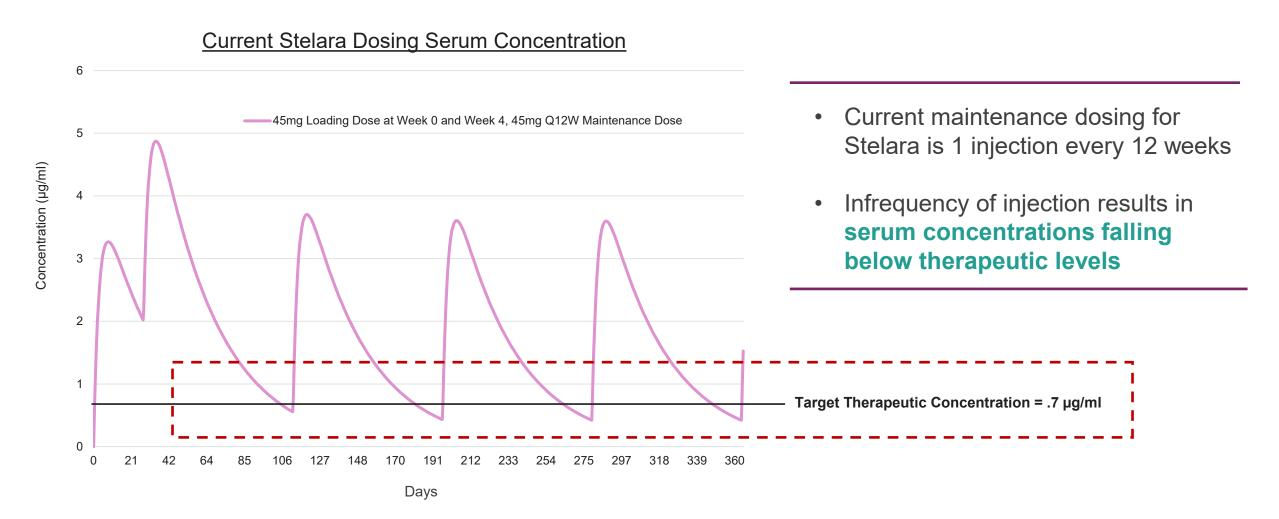
Daily Oral Administration with RaniPill Could Deliver Higher Loading Dose Regimen

Potential for Better Treatment of Acute Flare Ups at the Start of Therapy



Simulation based on ustekinumab published data (see Table 10 of BLA Number 125,261/ Supplement 150 of Janssen Biotech, Inc. submitted to FDA on September 30, 2019).

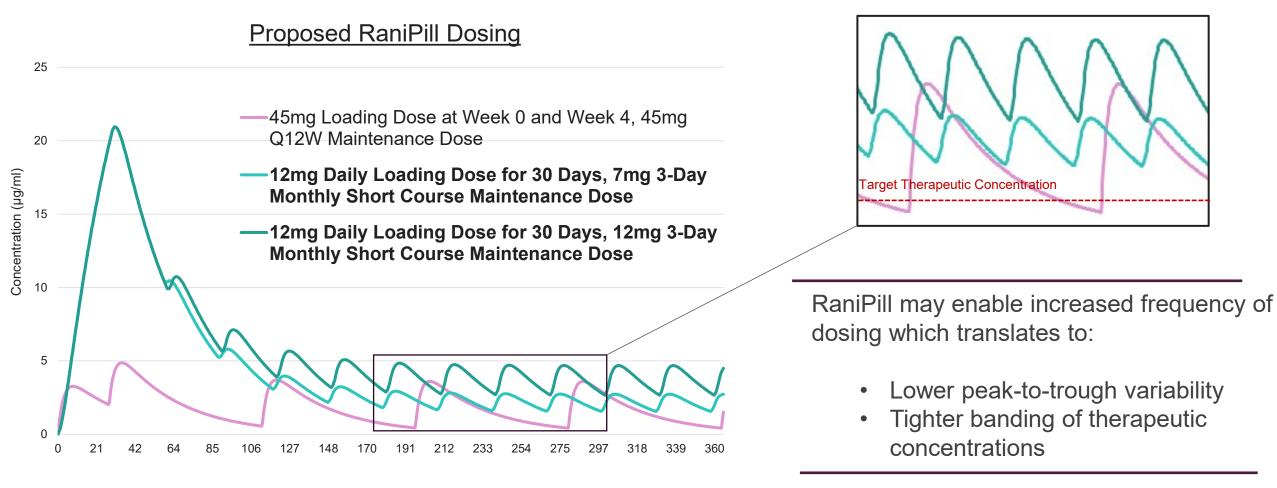
Current Stelara Maintenance Phase





Simulation based on ustekinumab published data (see Table 10 of BLA Number 125,261/ Supplement 150 of Janssen Biotech, Inc. submitted to FDA on September 30, 2019).

RaniPill + Ustekinumab Proposed Maintenance Dosing







Simulation based on ustekinumab published data (see Table 10 of BLA Number 125,261/ Supplement 150 of Janssen Biotech, Inc. submitted to FDA on September 30, 2019).

Target Dosing: RaniPill + Ustekinumab

Loading Phase



30-days of 7-12mg Daily Dosing

DAILY

Potential for better early-onset clinical efficacy

Maintenance Phase



MONTHLY

7-12mg 3-day Monthly Short Course

-Total of <u>36 pills per year per patient</u>

• Potential for tighter banding of therapeutic concentration levels



Advantages of RaniPill Technology in Psoriasis

Other Oral Options

- Less Efficacious than Biologics
 - Otezla, JAK Inhibitors
- Additional Safety Concerns
 - JAK Inhibitors
- Inconvenient Dosing
 - BID Dosing
 - Otezla, JNJ-2113 (testing daily and BID)

Injectables

- Inconvenient & Painful to
 Administer
- Dosing Regimen not Maximizing Clinical Efficacy
- Higher AE Profile
- Significant Penalty for Lapses in Patient Adherence

RaniPill Targets

- Efficacy Comparable to Injectable Biologics
- More Convenient than Other Oral Options
- Potentially Safer Product
- More Forgiving of Lapses in Patient Adherence



Celltrion Supply Agreement Includes ROFN

Ustekinumab Biosimilar (RT-111)

- Lead Indication: Psoriasis
- Market Size: \$9.7B in Stelara (ustekinumab) sales worldwide in 2022 ⁽³⁾

Adalimumab Biosimilar (RT-105)

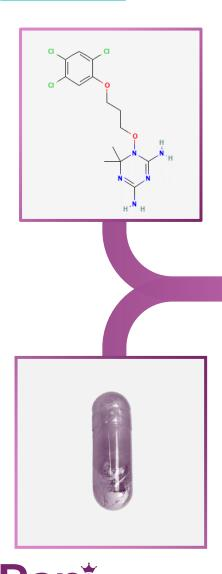
- Lead Indication: Psoriatic Arthritis
- Market Size: \$21.2B in Humira (adalimumab) sales worldwide in 2022 ⁽⁴⁾

OO CELLTRION

- Combining proven, high value drugs with competitive and disruptive technology
- Two partnerships that validate the RaniPill platform

Potential to Disrupt Billion-Dollar Markets with First Oral Option for Biologic Therapies in Psoriasis and Psoriatic Arthritis

Target Product Profile of RaniPill Products



- Efficacy
- Long Half-Life
- Safety

Of a Monoclonal Antibody

- Convenience
- Dosing Flexibility
- Patient Preference

Of a Pill



More convenient than small molecule

Equal or **better efficacy** compared to injectables

Potentially **lower AEs** than injectable biologics & small molecule



Anticipated Upcoming Milestones & Progress

Initiate Phase 2 clinical trial with RT-102 in 2024

• Advance clinical development of RT-111 at higher doses

Progress development of RaniPill HC towards clinic

• Evaluate platform further in strategic areas of focus

Thank You



Additional Updates

Transenteric Delivery of GLP-1/GIP/Glucagon Molecule Elicits Rapid Weight Loss in Beagle Dogs

Objective

• To evaluate the PK-PD profiles of Blinded Triagonist (a unimolecular incretin agonist for GLP-1, GIP and Glucagon receptors) in Beagle dogs delivered SC or via endoscopically guided transenteric injection (to mimic the Rani route of administration)

Subjects

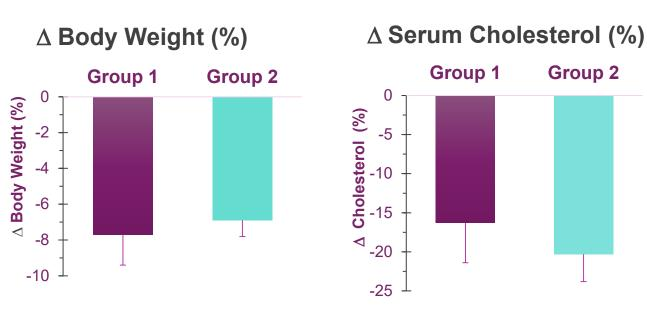
• Beagles, adult male, 11 - 13 kg, Total N=10

Test Groups

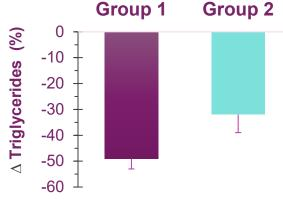
- <u>Group 1 Transenteric (N=5)</u>: Triagonist, 0.12mg/kg (0.05ml/kg) injected via endoscopic access
- <u>Group 2 SC (N=5)</u>: Triagonist, 0.12mg/kg (0.04ml/kg) injected subcutaneously

Protocol

- All animals were dosed after an overnight fast
- Over 2 weeks, fasted body weights were taken, and blood samples were serially collected for tracking serum drug concentrations and various PD & safety biomarkers



 Δ Serum Triglycerides (%)



Group 1: Endoscopic Group 2: SC

Obesity Market Potential Opportunity

	Wegovy	Mounjaro	Retatrutide	Oral Semaglutide	Orfoglipron	Danuglipron	Potential RaniPill Opportunity
Administration	SC	SC	SC	Oral	Oral	Oral	Oral
Frequency	Weekly	Weekly	Weekly	Daily	Daily	Twice Daily	Daily or Weekly
Target	GLP-1	Dual Agonist	Triagonist	GLP-1	GLP-1, small molecule	GLP-1, small molecule	Single, Dual and Triagonist
Dosing	2.4mg weekly	15mg weekly	12mg weekly	50mg daily	45mg daily	120mg twice daily	Comparable to SC
Mean Body Weight Loss	15%	21%	24%	15%	15%	NA	Targeting Comparability to SC
Discontinuation	7%	7%	6-16%	6%	10-17%	34%	Targeting Similar to SC

SC = subcutaneous

Significant Potential Opportunity to Capture Portion of Obesity Market Based on Competitive Landscape ⁽⁵⁾

Appendix

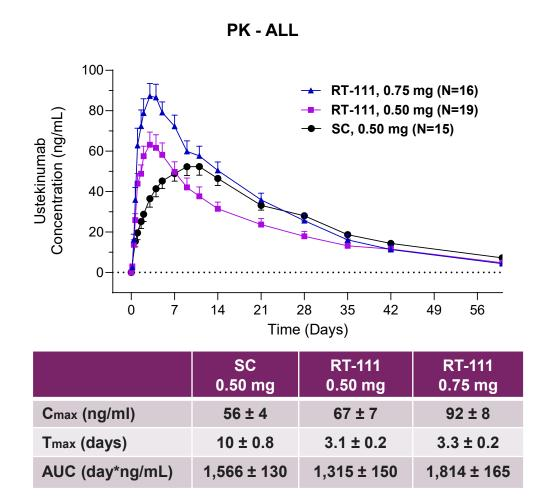
RT-111 Phase 1 Additional Data

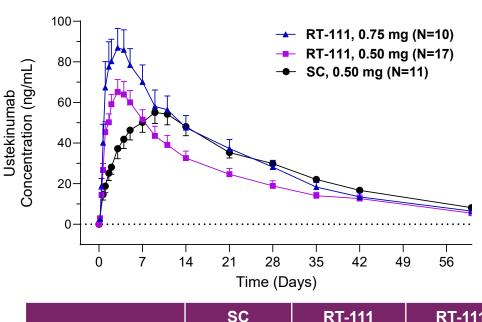
Study Demographics – RT-111 Phase 1 Study

	SC 0.50 mg	RT-111 0.50 mg	RT-111 0.75 mg
Ν	15	20	20
Mean Age, years	29.3 (19 - 49)	28.3 (20 - 39)	30 (20 - 58)
Race			
Hispanic	0% (0/15)	25% (5/20)	5% (1/20)
White-non-Hispanic	60% (9/15)	35% (7/20)	75% (15/20)
Asian	40% (6/15)	35% (7/20)	20% (4/20)
Rody Mass Inday (kg/m ²)			
Body Mass Index (kg/m ²)	23.8 ± 3.4	25.5 ± 3.7	22.9 ± 2.2
Height (cm)	172.7 ± 9.8	172 ± 9.7	170.2 ± 8.7
Weight (kg)	71.1 ± 12.7	76 ± 16.5	66.5 ± 9.5



PK Profiles of Oral Ustekinumab Biosimilar (RT-111) vs SC Stelara Injection





PK - ADA Negative

	SC 0.50 mg	RT-111 0.50 mg	RT-111 0.75 mg
C _{max} (ng/ml)	58 ± 6	67 ± 7	93 ± 12
Tmax (days)	10.2 ± 0.9	3.2 ± 0.2	3.1 ± 0.4
AUC (day*ng/mL)	1,678 ± 112	1,365 ± 142	1,883 ± 162



Data are Means ± SEM. Data are pending final QA review.

References

(1) Data of third party molecules are from separate studies published or disclosed by such third parties. Data are not from head-to-head studies. For Humira data and PASI 75 at 16 weeks, see tables 17-18 in U.S. prescribing information. For Humira PASI 75 at 48 weeks, see table 3 of EMA Summary of Product Characteristics for Tremfya 100mg pre-filled pen and 100mg pre-filled syringe .For Humira revenues and Skyrizi revenues, see AbbVie press release dated February 9, 2023 (AbbVie Reports Full-Year and Fourth-Quarter 2022 Financial Results). For Cosentyx data and PASI 75 at 12 weeks, see U.S. prescribing information and for PASI 75 at 52 weeks for 300mg dose, see Table 4 in EMA Summary of Product Characteristics for Cosentyx 75mg. For Cosentyx revenues, see Novartis In Society Integrated Report 2022, Financial Performance..For Taltz data and PASI 75 data at 12 weeks, see U.S. prescribing information. For Taltz PASI 75 at 60 weeks, see Table 5 of EMA Summary of Product Characteristics for Taltz 80mg pre-filled syringe. For Taltz revenues, see Lilly press release dated February 2, 2023 (Lilly Reports Fourth-Quarter 2022 Financial Results, Core Business Growth and Pipeline Advancements Support Strong Long-Term Outlook). For Skyrizi data , see U.S. prescribing information. For Tremfya PASI 75 at 48 weeks, see Table 3 of EMA Summary of Product Characteristics for Tremfya 100mg pre-filled pen, and 75mg and 150mg pre-filled syringes. For Tremfya data and PASI 75 data at 16 weeks, see U.S. prescribing information. For Tremfya PASI 75 at 48 weeks, see Table 3 of EMA Summary of Product Characteristics for Tremfya 100mg pre-filled pen, and 75mg and 150mg pre-filled pen and 100mg pre-filled syringe. For Tremfya revenues, see DrugAnalyst market research database. For Stelara data and PASI 75 at 12 weeks, see U.S. prescribing information. For Stelara PASI 75 at 52 weeks, see EMA Summary of Product Characteristics for Stelara 45mg and 90mg pre-filled pens. For Stelara revenues, see J&J annual earnings report for 2022.

(2) Data of third party molecules are from separate studies published or disclosed by such third parties. Data are not from head-to-head studies. For Otezla PASI data, see *Apremilast, an oral phosphodiesterase 4* (*PDE4*) *inhibitor, in patients with moderate to severe plaque psoriasis: Results of a phase III, randomized, controlled trial (Efficacy and Safety Trial Evaluating the Effects of Apremilast in Psoriasis [ESTEEM] 1)*, Papp et al, Journal of the American Academy of Dermatology, Volume 73, Issue 1, P37-49, July 2015. For Otezla revenue, see Amgen press release dated January 31, 2023 (Amgen Reports Fourth Quarter and Full Year 2022 Financial Results). For Otezla pill number, see Otezla U.S. prescribing information. For Sotyktu PASI data, see Bristol Myers Squibb press release dated October 11, 2023 (Sotyktu (deucravacitinib) Long-Term Data Demonstrate Durable Efficacy and Consistent Safety for up to Three Years in Moderate-to-Severe Plaque Psoriasis. For Sotyktu revenue, see Bristol Myers Squibb quarterly earnings press releases dated April 27, 2023, July 27, 2023, and October 26, 2023. For Sotyktu pill number, see Sotyktu U.S. prescribing information. For JNJ-2113 (PTG-200), PASI 75 scores are for 100mg dose (daily and twice daily); see Johnson & Johnson press release dated July 4, 2023 (Janssen Announces Positive Topline Results for JNJ-2113 - a Novel, First and Only Oral IL-23 Receptor Antagonist Peptide in Development for Moderate-to-Severe Plaque Psoriasis).

(3) Johnson & Johnson 2022 Annual Report.

(4) Abbvie 2022 Annual Report.

(5) Data of third party molecules are from separate studies published or disclosed by such third parties. Data are not from head-to-head studies. For Wegovy, see prescribing information. For Mounjaro, see prescribing information and press release *Lilly's tirzepatide delivered up to 22.5% weight loss in adults with obesity or overweight in SURMOUNT-1*, Eli Lilly and Company, April 28, 2022. For oral semaglutide, The Lancet, *Oral semaglutide 50 mg taken once per day in adults with overweight or obesity (OASIS 1): a randomized, double-blind, placebo-controlled, phase 3 trial,* Knop et al, June 26, 2023, Doi.org/10.1016/ S0140-6736(23)01185-6. For retatrutide, (dosing and weight loss) press release, Lilly's phase 2 retatrutide results published in The New England Journal of Medicine, *Triple-Hormone-Receptor Agonist Retatrutide for Obesity - A Phase 2 Trial*, Jastreboff et al, June 26, 2023, DOI: 10.1056/NEJMoa2301972. For orfoglipron, (Dosing and weight loss) New England Journal of Medicine, *389:877-888*, DOI: 10.1056/NEJMoa2302392, September 7, 2023. (Discontinuation) New England Journal of Medicine, 389:877-888, DOI: 10.1056/NEJMoa2302392, September 7, 2023. (Discontinuation rate) Everyday Health, *Could This Pill Be the Next Ozempic?*, Ross Wollen, May 22, 2023. (Dosing) JAMA Network Open 2023;6(5):e2314493.

